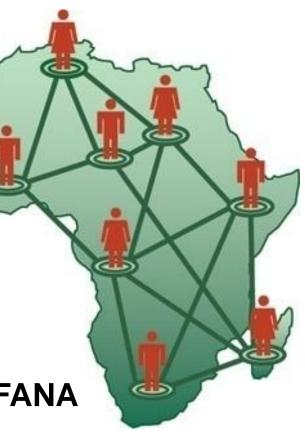
AGRODEP WORKPLAN 2013

Network Component Ismael FOFANA

AGRODEP SAB and SC Meetings November 12, 2012 • Dakar, Senegal





NETWORK ACTIVITIES PROGRESS IN 2012 PLAN FOR 2013

- 1. Membership
- 2. Training Program
- 3. Grants Program
- 4. Publication Support
- 5. Communication and Network Support



NETWORK ACTIVITIES

PROGRESS IN 2012



NETWORK ACTIVITIES: PROGRESS IN 2012 1. Membership

AGRODEP Membership in 2012

- •120 Members
- •87 Males and 33 Females
- •Regional profile with 26 countries covered

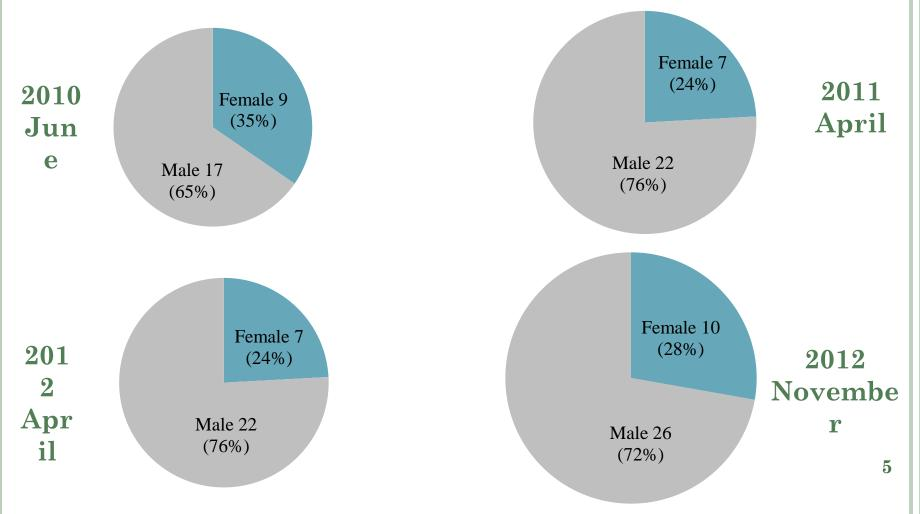
50 West: Nigeria 26, Senegal 6, Burkina Faso 5, CI 4, Benin 3, Ghana 2, Togo 2, Gambia 1, Guinea 1

- 35 East: Kenya 18, Sudan 7, Uganda 4, Ethiopia 3, Burundi 2, Tanzania 1
- 16 South: Malawi 5, Zimbabwe 5, South Africa 3, Botswana 1, Mauritius 1, Zambia 1
- 12 North: Tunisia 7, Egypt 4, Morocco 1
- 7 Central: Cameroon 5, RD Congo 2
- •Institutional Profile
 - 70 Universities
 - 34 Research Centers
 - **10 International Institutions**
 - 6 Ministries



NETWORK ACTIVITIES: PROGRESS IN 2012 1. Membership

Membership Extension

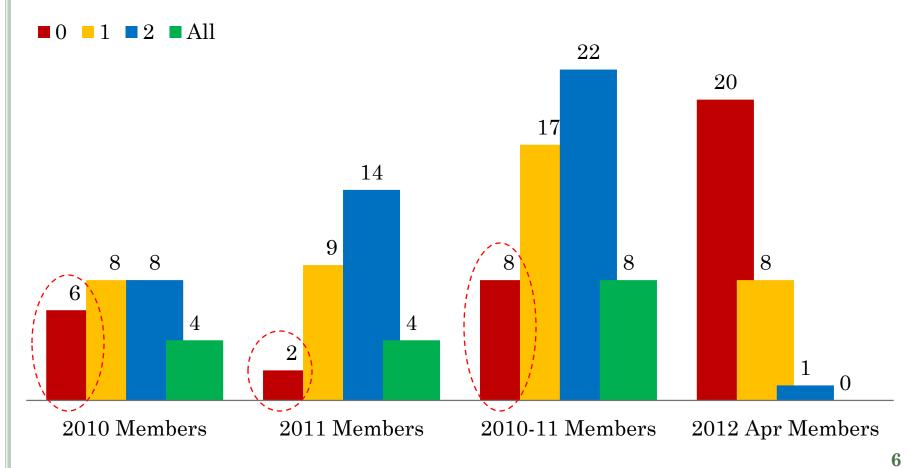


www.agrodep.org



NETWORK ACTIVITIES: PROGRESS IN 2012 1. Membership

Participation to AGRODEP Activities



Note: The graph reports the number of members who participated to 0 (red), 1 (orange), 2 (blue) or all (green) three categories of activities implemented by AGRODEP in 2012; the three categories of activities are: Training/Mentoring, Grants, and Publication/Dissemination.



NETWORK ACTIVITIES: PROGRESS IN 2012

- 1. Membership
- 2. TRAINING PROGRAM

Categor	Activity	Progress	Contribution	
У				
Training Program	Training Courses and Mentorin g Activities	8 Courses 34 Days 83 Participants 62% Members	 Promote the access to state of the art economic modeling tools (e.g. Training on CGE models) Improve the quality, relevance, and timeliness of data (e.g. Training on SAMs) Supporting collaboration among leading African scientists (e.g. Joint research proposals) 	



FACILITATED BY **IFPRI**

NETWORK ACTIVITIES: PROGRESS IN 2012

- 1. Membership
- 2. TRAINING PROGRAM
- 3. GRANTS PROGRAM

Categor	Activity	Progress	Contribution	
y	Innovative Research Grants (AGRODEP Members)	28 Applications 53% of Members 14 Grantees (6 CAADP)	Meet the significant demand for high quality, locally-based research (e.g. projects on the assessment of the CAADP policies bottlenecks, Climate change, and trade policies and practices)	
Grants I	Gap in Research Grants (AGRODEP Members and None)	75 Applications (3 AGRODEP Members) 3 Grantees (Non-AGRODEP Members)	Contribute to the policy dialogues on future growth and development policy issues of major importance to Africa (e.g. Funded projects on Land Investment and Land Institution) Improve the quality, relevance, and timeliness of data (e.g. funded project on SAMs)	
Program	Research Valorization Grants (AGRODEP Members)	27 applications 23 selections (11 AGRODEP grantees; 8 WTO funded grantees; 4 Local participation)	Support collaboration among leading African scientists and their peers outside Africa (e.g. 12 joint applications, 4 funded joint projects; joint publication AGRODEP-WTO) Building a dynamic research community that can respond to the emerging and long-term needs of the CAADP agenda (e.g. Funded projects on Land Investment and Land Institution) Develop state of the art economic modeling tools for high quality research (e.g. Funded projects on Land Investment 8 and Land Institution)	



NETWORK ACTIVITIES: PROGRESS IN 2012

- 1. MEMBERSHIP
- 2. TRAINING PROGRAM
- 3. GRANTS PROGRAM
- 4. PUBLICATION SUPPORT

Category	Activity	Progress	Contribution
Publication Support	AGRODEP Working Paper Series Grants for Excellence in Publication Post-Training Collaborative Research and	10 Proposals 1 Publication 5 Proposals -	Enhance the visibility of African researchers and experts (e.g. online publication of the Naomi and Ruth's Working Paper)
	Publication		



NETWORK ACTIVITIES: PROGRESS IN 2012

- 1. Membership
- 2. TRAINING PROGRAM
- 3. GRANTS PROGRAM
- 4. PUBLICATION SUPPORT
- 5. COMMUNICATION AND NETWORK SUPPORT

Category	Activity	Progress	Contribution	
C	Members' Website Activities	Online applications and evaluation for all activities (Membership, Trainings, Grants, Publication, etc.)	Increase the visibility of AGRODEP and its members both within	
ommuni	AGRODEP Newsletters	6 volumes issued (in addition to the 3 Quarterly Bulletins)	and outside Africa (e.g. over six hundred online applications for membership)	
Communication & Network Support	Contribution of Partners	7 Partners involved (ASARECA, FANRPAN, GTAP, IFPRI, PEP, UCL,WTO)	Implementation the training and mentoring	
	NAC Meeting	1 Physical meeting (8/13 members)	 activities (e.g. UCL involved in the Training Course on Panel Econometric Analysis) Advice on the content and delivery of networking activities (e.g. Minutes of NAC 1 Meeting on June 2012)⁰ 	



NETWORK ACTIVITIES

PLAN FOR 2013

1 1 www.agrodep.org



NETWORK ACTIVITIES: PLAN FOR 2013 1. Membership

Membership Reorganization

- Refine the contribution of members
- Review the membership

Membership Extension

- Fifth round of membership (Q1)
- New members (30-40)
- Overall membership (120 to 150)
- Female representation (28% to 35%)
- Cover more country (26 to 30)



- 1. Membership
- 2. TRAINING PROGRAM

Category	Activity	Target	Expected contribution
			Promote the access to state of
	Training	6-8 Courses [8]	the art economic modeling tools
	Courses and	30-40 Days [34]	Improve the quality, relevance,
	Mentoring	80-100 Participants [83]	and timeliness of data
Training	Activities	60-80% Members [62]	Supporting collaboration among leading African scientists
and			<u> </u>
Mentoring Program	Specialized Workshops	2-4 Workshops 10-20 Days 20-30 Members	Building a dynamic research community around i) the impact evaluation of agriculture development policies and interventions, and the foresight and projection of African agriculture growth and food security



- 1. Membership
- 2. TRAINING PROGRAM
- 3. GRANTS PROGRAM

Categor	Activity	Target	Expected contribution	
У				
	Innovative		Building a dynamic research community around i) the	
	Research Grants	20-30 Grantees	impact evaluation of agriculture development policies and	
	(AGRODEP	(25% of Members)	interventions, and the foresight and projection of African	
	Members)		agriculture growth and food security	
	Gap in Research		Meet the significant demand for high quality, locally-	
	Grants		based research	
Grants	(AGRODEP Members and None)	3-5 Grantees	Contribute to the policy dialogues on future growth and development policy issues of major importance to Africa	
Prc			Improve the quality, relevance, and timeliness of data	
	Research		Support collaboration among leading African scientists and their peers outside Africa	
	Valorization Grants (AGRODEP Members)	35-50% of participation	Building a dynamic research community around that can respond to the emerging and long-term needs of the CAADP agenda	
			Develop state of the art economic modeling tools for high quality research	



- 1. Membership
- 2. TRAINING PROGRAM
- 3. GRANTS PROGRAM
- 4. PUBLICATION SUPPORT

Category	Activity	Target	Expected contribution
Publication	AGRODEP Working Paper Series Grants for Excellence in Publication Post-Training Collaborative Research and	10-20%participationfrom members10-20%participationfrom members10-20%participants tothe training	Enhance the visibility of African researchers and experts Partner with the international modeling community Contribute to response to the demand for evidence-based policymaking and
Support	Publication Special	courses 50-75%	strategy planning and implementation Gather information on the members' research activities in 2011-12.
	AGRODEP Award	participation from members	Provide further incentive for research and publication among members



- 1. Membership
- 2. TRAINING PROGRAM
- 3. GRANTS PROGRAM
- 4. PUBLICATION SUPPORT
- 5. Communication and Network Support

Category	Activity	Target	Expected
			contribution
	Members'	60-80% regular activities (members	T (1 · · · 1 · 1 ·)
	Website	have logged in at least once every	Increase the visibility of
	Activities	month)	AGRODEP and its
Communic & Network	AGRODEP Newsletters	1 volume per month, except the month of publication of the quarterly bulletins	members both within and outside Africa
Communication & Network Support	Contributio n of Partners	10-15 partners and collaborators have contributed to the implementation of the network activities [7]	Implementation the training, mentoring, review, and other collaborative activities
rt	NAC Meeting	 1 Virtual meeting (>50% attendances) 1 Physical meeting (>80% attendances) 	Advice on the content and delivery of network activities



• Thank you for your attention!